


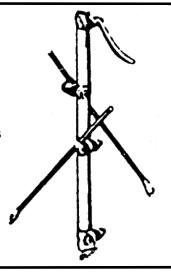
1132 West 1st McPherson, KS 67460 Phone 620-241-3513 Fax 620-241-3532 Toll Free 1-800-677-0898

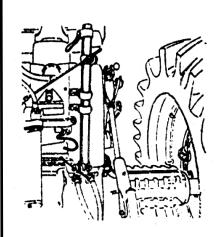


405200 UNIVERSAL **UMBRELLA BRACKET**

Fits all Tractors, Combines, Swathers and Industrial Equipment

MOUNTING INSTRUCTIONS

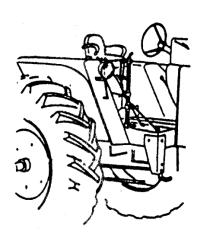


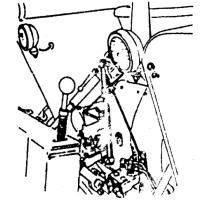


MOUNTING INSTRUCTIONS EXAMPLES OF MANNER OF ATTACHMENT TO FARM TRACTOR

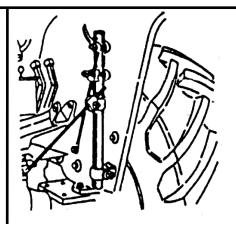
Select a location on the tractor to the rear and right or left of the seat. Use existing bolts or bolt holes for attachment of angle clip and brace rods. For stability, the brace rods should be at right angles to each other and as high on the tube body as possible.

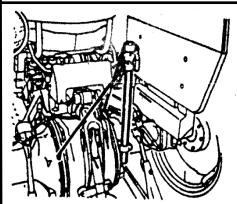
Alternate installation can be made by bolting the body tube clamps to a fender or other suitable location. Keep body clamps as far apart as possible. Discard brace rods and brace rod clamps when installation is made in this manner.











Form 493208